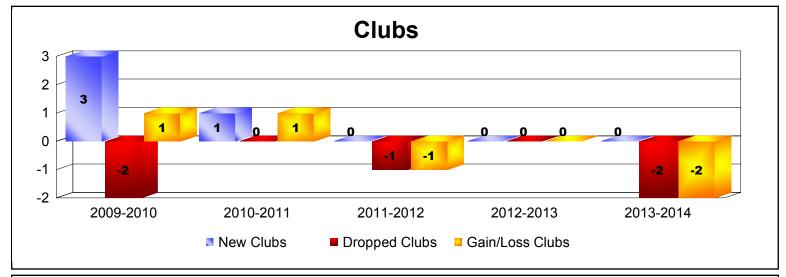
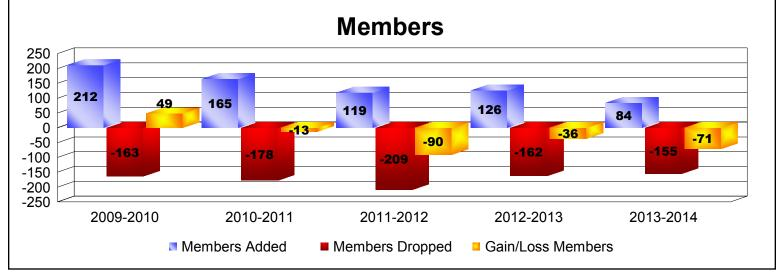
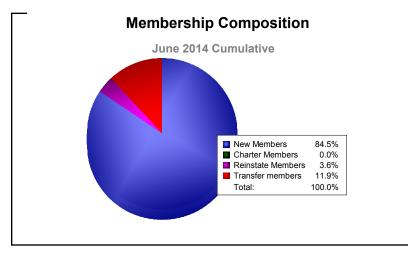
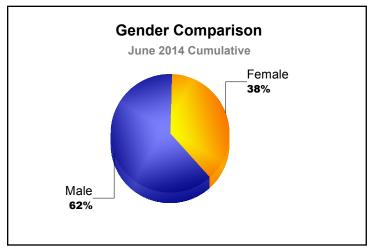
District 36 R As of June 2014 Cumulative

Year	New Clubs	Dropped Clubs	Gain/ Loss Clubs	New Members	Charter Members	Reinstate Members	Transfer Members	Total Member Added	Total Members Dropped	Gain/ Loss Members
2009-2010	3	-2	1	116	87	6	3	212	-163	49
2010-2011	1	0	1	116	35	6	8	165	-178	-13
2011-2012	0	-1	-1	96	2	15	6	119	-209	-90
2012-2013	0	0	0	110	2	7	7	126	-162	-36
2013-2014	0	-2	-2	71	0	3	10	84	-155	-71
Average	1	-1	0	102	25	7	7	141	-173	-32









MBR0065 Page 1 of 1 9/2/2014 12:32:23PM